

Is Now Part of



# **ON Semiconductor**®

To learn more about ON Semiconductor, please visit our website at <u>www.onsemi.com</u>

ON Semiconductor and the ON Semiconductor logo are trademarks of Semiconductor Components Industries, LLC dba ON Semiconductor or its subsidiaries in the United States and/or other countries. ON Semiconductor owns the rights to a number of patents, trademarks, copyrights, trade secrets, and other intellectual property. A listing of ON Semiconductor's product/patent coverage may be accessed at www.onsemi.com/site/pdf/Patent-Marking.pdf. ON Semiconductor reserves the right to make changes without further notice to any products herein. ON Semiconductor makes no warranty, representation or guarantee regarding the suitability of its products for any particular purpose, nor does ON Semiconductor assume any liability arising out of the application or use of any product or circuit, and specifically disclaims any and all liability, including without limitation special, consequential or incidental damages. Buyer is responsible for its products and applications using ON Semiconductor dates sheds, regardless of any support or applications information provided by ON Semiconductor. "Typical" parameters which may be provided in ON Semiconductor dates sheds and/or specifications can and do vary in different applications and actual performance may vary over time. All operating parameters, including "Typicals" must be validated for each customer application by customer's technical experts. ON Semiconductor does not convey any license under its patent rights of others. ON Semiconductor products are not designed, intended, or authorized for use on similar classification in a foreign jurisdiction or any devices intended for implantation in the human body. Should Buyer purchase or use ON Semiconductor and its officers, employees, subsidiaries, affliates, and distributors harmless against all claims, costs, damages, and expenses, and reasonable attorney fees arising out or i, directly or indirectly, any lay bed ON Semiconductor and its officers, employees, ween if such claim alleges that ON Semiconductor was negligent regarding the d



SEMICONDUCTOR®

# FDZ663P

December 2011

# P-Channel 1.5 V Specified PowerTrench<sup>®</sup> Thin WL-CSP MOSFET -20 V, -2.7 A, 134 m $\Omega$

### Features

- Max  $r_{DS(on)}$  = 134 m $\Omega$  at V<sub>GS</sub> = -4.5 V, I<sub>D</sub> = -2 A
- Max r<sub>DS(on)</sub> = 171 mΩ at V<sub>GS</sub> = -2.5 V, I<sub>D</sub> = -1.5 A
- Max r<sub>DS(on)</sub> = 216 mΩ at V<sub>GS</sub> = -1.8 V, I<sub>D</sub> = -1 A
- Max r<sub>DS(on)</sub> = 288 mΩ at V<sub>GS</sub> = -1.5 V, I<sub>D</sub> = -1 A
- Occupies only 0.64 mm<sup>2</sup> of PCB area. Less than 16% of the area of 2 x 2 BGA
- Ultra-thin package: less than 0.4 mm height when mounted to PCB
- RoHS Compliant

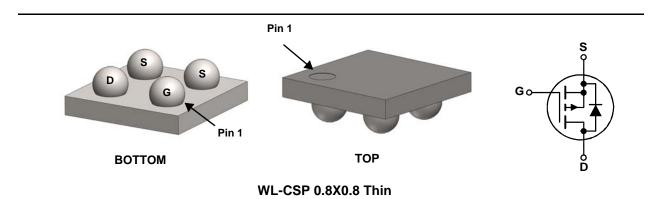


# **General Description**

Designed on Fairchild's advanced 1.5 V PowerTrench<sup>®</sup> process with state of the art "fine pitch" Thin WLCSP packaging process, the FDZ663P minimizes both PCB space and  $r_{DS(on)}$ . This advanced WLCSP MOSFET embodies a breakthrough in packaging technology which enables the device to combine excellent thermal transfer characteristics, ultra-low profile (0.4 mm) and small (0.8x0.8 mm<sup>2</sup>) packaging, low gate charge, and low  $r_{DS(on)}$ .

# Applications

- Battery management
- Load switch
- Battery protection



## MOSFET Maximum Ratings T<sub>A</sub> = 25 °C unless otherwise noted

Symbol	Parameter			Ratings	Units	
V <sub>DS</sub>	Drain to Source Voltage			-20	V	
V <sub>GS</sub>	Gate to Source Voltage			±8	V	
I <sub>D</sub>	-Continuous	T <sub>A</sub> = 25 °C	(Note 1a)	-2.7	٨	
	-Pulsed			-10	Α	
P <sub>D</sub>	Power Dissipation	T <sub>A</sub> = 25 °C	(Note 1a)	1.3	10/	
	Power Dissipation	T <sub>A</sub> = 25 °C	(Note 1b)	0.4	W	
T <sub>J</sub> , T <sub>STG</sub>	Operating and Storage Junction Temperature Range			-55 to +150	°C	


### **Thermal Characteristics**

$R_{\theta JA}$	Thermal Resistance, Junction to Ambient	(Note 1a)	93	°C/W
$R_{ ext{ heta}JA}$	Thermal Resistance, Junction to Ambient	(Note 1b)	311	C/W

### Package Marking and Ordering Information

Device Marking	Device	Package	Reel Size	Tape Width	Quantity
EJ	FDZ663P	WL-CSP 0.8X0.8 Thin	7 "	8 mm	5000 units

Symbol	Parameter	Test Conditions	Min	Тур	Max	Units
Off Chara	octeristics					
BV <sub>DSS</sub>	Drain to Source Breakdown Voltage	$I_D = -250 \ \mu A, V_{GS} = 0 \ V$	-20			V
$\frac{\Delta BV_{DSS}}{\Delta T_{J}}$	Breakdown Voltage Temperature Coefficient	$I_D = -250 \ \mu$ A, referenced to 25 °C		-14		mV/°C
IDSS	Zero Gate Voltage Drain Current	$V_{DS} = -16 \text{ V}, V_{GS} = 0 \text{ V}$			-1	μA
I <sub>GSS</sub>	Gate to Source Leakage Current	$V_{GS} = \pm 8 \text{ V}, V_{DS} = 0 \text{ V}$			±60	nA
On Chara	cteristics					
V <sub>GS(th)</sub>	Gate to Source Threshold Voltage	$V_{GS} = V_{DS}, I_{D} = -250 \ \mu A$	-0.3	-0.7	-1.2	V
$\frac{\Delta V_{GS(th)}}{\Delta T_J}$	Gate to Source Threshold Voltage Temperature Coefficient	$I_D = -250 \ \mu$ A, referenced to 25 °C		2.4		mV/°C
r <sub>DS(on)</sub>		$V_{GS} = -4.5 \text{ V}, I_D = -2 \text{ A}$		103	134	
	Static Drain to Source On Resistance	V <sub>GS</sub> = -2.5 V, I <sub>D</sub> = -1.5 A		122	171	1
		V <sub>GS</sub> = -1.8 V, I <sub>D</sub> = -1 A		149	216	mΩ
		V <sub>GS</sub> = -1.5 V, I <sub>D</sub> = -1 A		186	288	
		$V_{GS}$ = -4.5 V, $I_D$ = -2 A, $T_J$ =125°C		137	198	
9 <sub>FS</sub>	Forward Transconductance	$V_{DD} = -5 V, I_D = -2 A$		8		S
C <sub>iss</sub> C <sub>oss</sub>	Characteristics Input Capacitance Output Capacitance	− V <sub>DS</sub> = -10 V, V <sub>GS</sub> = 0 V, − f = 1 MHz		394 62	525 85	pF pF
C <sub>rss</sub>	Reverse Transfer Capacitance			53	80	pF
Switching	g Characteristics					
t <sub>d(on)</sub>	Turn-On Delay Time			4.8	10	ns
t <sub>r</sub>	Rise Time	V <sub>DD</sub> = -10 V, I <sub>D</sub> = -2.5 A,		6.2	12	ns
t <sub>d(off)</sub>	Turn-Off Delay Time	$V_{GS}$ = -4.5 V, $R_{GEN}$ = 6 $\Omega$		67	107	ns
t <sub>f</sub>	Fall Time			32	52	ns
Qg	Total Gate Charge	V 45V/V 40V/		5.9	8.2	nC
Q <sub>gs</sub>	Gate to Source Charge	──V <sub>GS</sub> = -4.5 V, V <sub>DD</sub> = -10 V, I <sub>D</sub> = -2.5 A		0.6		nC
Q <sub>gd</sub>	Gate to Drain "Miller" Charge	10 - 2.0 /		1.6		nC
Drain-Sou	urce Diode Characteristics					
V <sub>SD</sub>	Source to Drain Diode Forward Voltage	$V_{GS} = 0 V, I_S = -1.4 A$ (Note 2)		-0.8	-1.2	V
t <sub>rr</sub>	Reverse Recovery Time			30	48	ns
Q <sub>rr</sub>	Reverse Recovery Charge	I <sub>F</sub> = -2.5 A, di/dt = 100 A/μs		10	18	nC



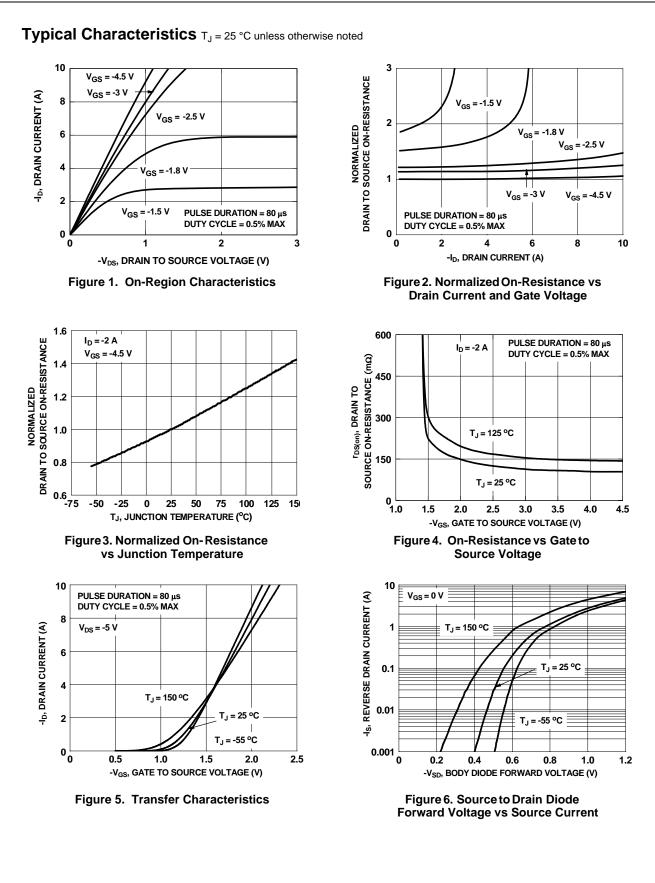
2. Pulse Test: Pulse Width < 300  $\mu$ s, Duty cycle < 2.0%.

ad of 2 oz copper.



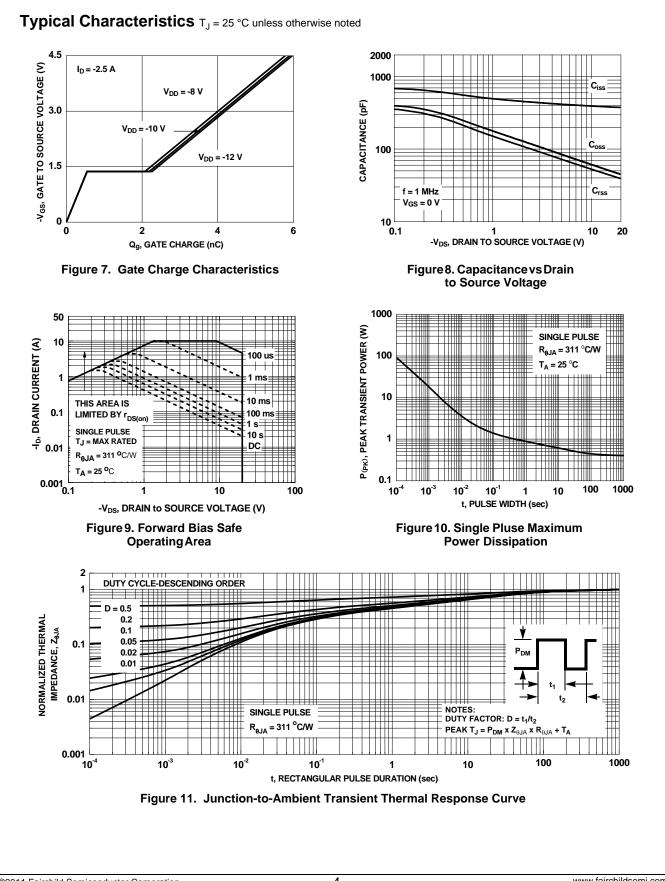
©2011 Fairchild Semiconductor Corporation FDZ663P Rev.C1



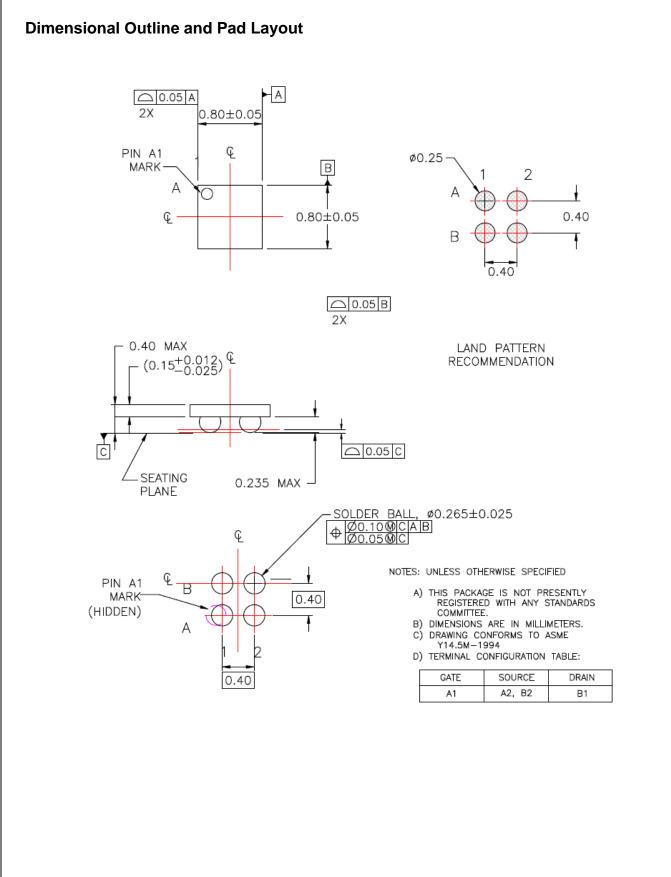


©2011 Fairchild Semiconductor Corporation FDZ663P Rev.C1

www.fairchildsemi.com



FDZ663P P-Channel 1.5 V Specified PowerTrench<sup>®</sup> Thin WL-CSP MOSFET





TRADEMARKS

The following includes registered and unregistered trademarks and service marks, owned by Fairchild Semiconductor and/or its global subsidiaries, and is not intended to be an exhaustive list of all such trademarks.

2Cool™ AccuPower™ Auto-SPM™ AX-CAP™\* BitSiC<sup>®</sup> Build it Now™ CorePLUS™ CorePOWER™ CROSSVOLT™ CTL™ Current Transfer Logic™ DEUXPEED® Dual Cool™ **EcoSPARK<sup>®</sup>** EfficentMax™ ESBC™

Fairchild Semiconductor®

FACT Quiet Series™

FRFET® Global Power Resource<sup>SM</sup> GreenBridge™ Green FPS™ Green FPS™ e-Series™ G*max*™ GTO™ IntelliMAX™ ISOPLANAR™ Marking Small Speakers Sound Louder and Better™ MegaBuck™ MICROCOUPLER™ MicroFET™ MicroPak™ MicroPak2™ MillerDrive™ MotionMax™ Motion-SPM™ mWSaver™ OptoHiT™ **OPTOLOGIC® OPTOPLANAR<sup>®</sup>** 

FPS™

F-PFS™

R PowerTrench<sup>®</sup> PowerXS™ Programmable Active Droop™ **QF**ĔT<sup>®</sup> QS™ Quiet Series™ RapidConfigure™ Saving our world, 1mW/W/kW at a time™ SignalWise™ SmartMax™ SMART START™ Solutions for Your Success™ SPM® STEALTH™ SuperFET<sup>®</sup> SuperSOT™-3 SuperSOT™-6 SuperSOT™-8 SupreMOS® SyncFET™

wer p franchise TinyBoost™ TinyBuck™ TinyCalc™ TinyLogic® TIŃYOPTO™ TinyPower™ TinyPWM™ TinyWire™ TranSiC<sup>®</sup> TriFault Detect™ TRUECURRENT®\* µSerDes™  $\mu$ SerDes UHC® Ultra FRFET™ UniFFT™ VCX™

The Power Franchise<sup>®</sup>

VisualMax™ VoltagePlus™ XS™

\*Trademarks of System General Corporation, used under license by Fairchild Semiconductor.

#### DISCLAIMER

₣

Fairchild®

FACT®

FAST®

FastvCore™

FETBench™

FlashWriter<sup>®</sup> \*

FAIRCHILD SEMICONDUCTOR RESERVES THE RIGHT TO MAKE CHANGES WITHOUT FURTHER NOTICE TO ANY PRODUCTS HEREIN TO IMPROVE RELIABILITY, FUNCTION, OR DESIGN. FAIRCHILD DOES NOT ASSUME ANY LIABILITY ARISING OUT OF THE APPLICATION OR USE OF ANY PRODUCT OR CIRCUIT DESCRIBED HEREIN; NEITHER DOES IT CONVEY ANY LICENSE UNDER ITS PATENT RIGHTS, NOR THE RIGHTS OF OTHERS. THESE SPECIFICATIONS DO NOT EXPAND THE TERMS OF FAIRCHILD'S WORLDWIDE TERMS AND CONDITIONS, SPECIFICALLY THE WARRANTY THEREIN, WHICH COVERS THESE PRODUCTS.

Sync-Lock™

GENERAL ®\*

LIFE SUPPORT POLICY FAIRCHILD'S PRODUCTS ARE NOT AUTHORIZED FOR USE AS CRITICAL COMPONENTS IN LIFE SUPPORT DEVICES OR SYSTEMS WITHOUT THE EXPRESS WRITTEN APPROVAL OF FAIRCHILD SEMICONDUCTOR CORPORATION.

As used here in:

- Life support devices or systems are devices or systems which, (a) are intended for surgical implant into the body or (b) support or sustain life, and (c) whose failure to perform when properly used in accordance with instructions for use provided in the labeling, can be reasonably expected to result in a significant injury of the user.
- A critical component in any component of a life support, device, or system whose failure to perform can be reasonably expected to cause the failure of the life support device or system, or to affect its safety or effectiveness.

#### ANTI-COUNTERFEITING POLICY

Fairchild Semiconductor Corporation's Anti-Counterfeiting Policy. Fairchild's Anti-Counterfeiting Policy is also stated on our external website, www.Fairchildsemi.com, under Sales Support.

Counterfeiting of semiconductor parts is a growing problem in the industry. All manufactures of semiconductor products are experiencing counterfeiting of their parts. Customers who inadvertently purchase counterfeit parts experience many problems such as loss of brand reputation, substandard performance, failed application, and increased cost of production and manufacturing delays. Fairchild is taking strong measures to protect ourselves and our customers from the proliferation of counterfeit parts. Fairchild strongly encourages customers to purchase Fairchild parts either directly from Fairchild or from Authorized Fairchild Distributors who are listed by country on our web page cited above. Products customers buy either from Fairchild directly or from Authorized Fairchild Distributors are genuine parts, have full traceability, meet Fairchild's guality standards for handing and storage and provide access to Fairchild's full range of up-to-date technical and product information. Fairchild and our Authorized Distributors will stand behind all warranties and will appropriately address and warranty issues that may arise. Fairchild will not provide any warranty coverage or other assistance for parts bought from Unauthorized Sources. Fairchild is committed to combat this global problem and encourage our customers to do their part in stopping this practice by buying direct or from authorized distributors.

#### **PRODUCT STATUS DEFINITIONS Definition of Terms**

Datasheet Identification	Product Status	Definition
Advance Information	Formative / In Design	Datasheet contains the design specifications for product development. Specifications may change in any manner without notice.
Preliminary	First Production	Datasheet contains preliminary data; supplementary data will be published at a later date. Fairchild Semiconductor reserves the right to make changes at any time without notice to improve design.
No Identification Needed	Full Production	Datasheet contains final specifications. Fairchild Semiconductor reserves the right to make changes at any time without notice to improve the design.
Obsolete	Not In Production	Datasheet contains specifications on a product that is discontinued by Fairchild Semiconductor. The datasheet is for reference information only.
		Semiconductor. The datasheet is for reference information only.

ON Semiconductor and are trademarks of Semiconductor Components Industries, LLC dba ON Semiconductor or its subsidiaries in the United States and/or other countries. ON Semiconductor owns the rights to a number of patents, trademarks, copyrights, trade secrets, and other intellectual property. A listing of ON Semiconductor's product/patent coverage may be accessed at <u>www.onsemi.com/site/pdf/Patent-Marking.pdf</u>. ON Semiconductor reserves the right to make changes without further notice to any products herein. ON Semiconductor makes no warranty, representation or guarantee regarding the suitability of its products for any particular purpose, nor does ON Semiconductor assume any liability arising out of the application or use of any product or circuit, and specifically disclaims any and all liability, including without limitation special, consequential or incidental damages. Buyer is responsible for its products and applications using ON Semiconductor products, including compliance with all laws, regulations and safety requirements or standards, regardless of any support or applications information provided by ON Semiconductor. "Typical" parameters which may be provided in ON Semiconductor data sheets and/or specifications can and do vary in different applications and actual performance may vary over time. All operating parameters, including "Typicals" must be validated for each customer application by customer's technical experts. ON Semiconductor does not convey any license under its patent rights of others. ON Semiconductor products are not designed, intended, or authorized for use as a critical component in life support systems or any FDA Class 3 medical devices or medical devices with a same or similar classification in a foreign jurisdiction or any devices intended for implantation in the human body. Should Buyer purchase or use ON Semiconductor has against all claims, costs, damages, and expenses, and reasonable attorney fees arising out of, directly or indirectly, any claim of personal injury or death ass

#### PUBLICATION ORDERING INFORMATION

#### LITERATURE FULFILLMENT:

Literature Distribution Center for ON Semiconductor 19521 E. 32nd Pkwy, Aurora, Colorado 80011 USA Phone: 303-675-2175 or 800-344-3860 Toll Free USA/Canada Fax: 303-675-2176 or 800-344-3867 Toll Free USA/Canada Email: orderlit@onsemi.com N. American Technical Support: 800–282–9855 Toll Free USA/Canada Europe, Middle East and Africa Technical Support: Phone: 421 33 790 2910

Japan Customer Focus Center Phone: 81-3-5817-1050 ON Semiconductor Website: www.onsemi.com

Order Literature: http://www.onsemi.com/orderlit

For additional information, please contact your local Sales Representative

© Semiconductor Components Industries, LLC